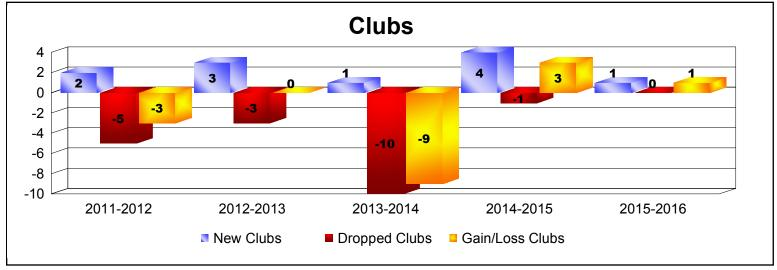
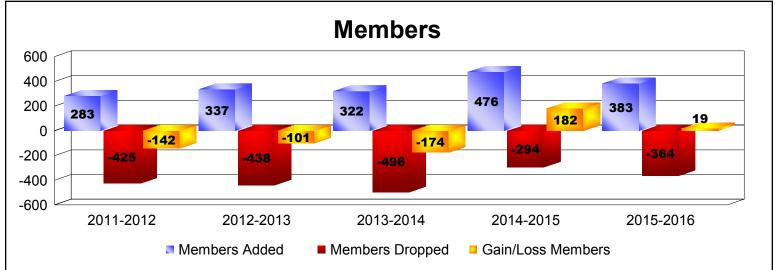
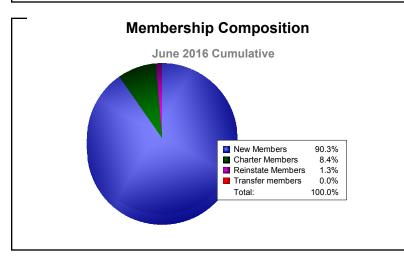
District 354 H

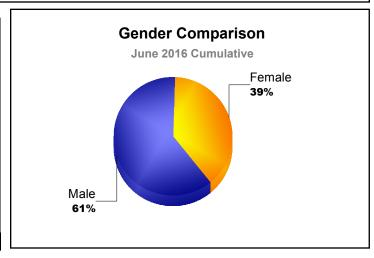
As of June 2016 Cumulative

Year	New Clubs	Dropped Clubs	Gain/ Loss Clubs	New Members	Charter Members	Reinstate Members	Transfer Members	Total Member Added	Total Members Dropped	Gain/ Loss Members
2011-2012	2	-5	-3	223	53	6	1	283	-425	-142
2012-2013	3	-3	0	257	68	9	3	337	-438	-101
2013-2014	1	-10	-9	240	28	49	5	322	-496	-174
2014-2015	4	-1	3	281	119	72	4	476	-294	182
2015-2016	1	0	1	346	32	5	0	383	-364	19
Average	2	-4	-2	269	60	28	3	360	-403	-43









MBR0065 Page 1 of 1 9/15/2016 10:44:03AM